# 2021-22 Texas Academic Performance Report (TAPR)

District Name: GALENA PARK ISD

Campus Name: PYBURN EL

Campus Number: 101910109


2022 Accountability Rating: A


**Distinction Designations:** 

Academic Achievement in ELA/Reading

Top 25 Percent: Comparative Academic Growth

Postsecondary Readiness







# Texas Education Agency 2021-22 Progress (TAPR) PYBURN EL (101910109) - GALENA PARK ISD - HARRIS COUNTY

			PYBl	JRN EL (	101910	109) - G <i>F</i>	ALENA I	PARK	ISD - HA	ARRIS C	OUNTY				
			Due t	o the cancel	lation of sp	oring 2020 S	STAAR, 20	22 and 2	019 progre	ess data are	shown.				
		Schoo Year	ol State District	A Campus An	African nerican His	spanic White	American Indian	Pa Asian Isl	Two or acific Mon ander Race	Special e Ed	Special (Ed	Continu- ous1855 0.8	394 rg <mark>0.8Л 3</mark>	9	ൂൂർ 1 0.855.0:

# Texas Education Agency 2021-22 Bilingual Education/English as a Second Language (Current EB Students/EL) (TAPR) PYBURN EL (101910109) - GALENA PARK ISD - HARRIS COUNTY

Due to the cancellation of spring 2020 STAAR, 2022 and 2019 School progress and STAAR progress measure data are shown.

															EB/EL			Monitored
					Total	BE-Trans				ALP		ESL		ALP	with		Total	&
	School		D:	0	Bilingual			BE-Dual							Parental		EB/EL	Former
	Year	State	DISTRICT	Campus	Education	Exit	Late Exit	Two-way	One-way	(Exception)	ESL	Based	Pull-Out	(Waiver)	Deniai	FB/FL	(Current)	EB/EL
All Grades ELA/Reading	2022	78%	80%	88%	90%	-	-	-	90%	-	83%	-	83%	-	*	87%	88%	*
	2019	68%	66%	76%	63%	71%	-	-	58%		83%	-	83%		-		68%	
All Grades Mathematics	2022	69%	77%	89%	93%	-	-	-	93%	-	64%	-	64%	-	*	88%	88%	100%
	2019	70%	72%	73%	76%	90%	-	-	65%		81%	-	81%		-		77%	


<sup>\*</sup> Indicates results are masked due to small numbers to protect student confidentiality.

Indicates there are no students in the group.
 Blank cell indicates there are no data available in the group.

### Texas Education Agency 2021-22 STAAR Participation (TAPR) PYBURN EL (101910109) - GALENA PARK ISD - HARRIS COUNTY

														EB₹EL
								Two				Non-		
								or	Special	Special	Continu-	Continu-		
		African			<b>A</b> merican		Pacific			Ed	ously	ously	Econ	
State Di	strict Campus	American	Hispanic	White	Indian	Asian	Islander	Races	(Current)	(Former)	Enrolled	Enrolled	Disadv	

# Texas Education Agency



# Texas Education Agency

#### Texas Education Agency 2021-22 Other Postsecondary Indicators (TAPR) PYBURN EL (101910109) - GALENA PARK ISD - HARRIS COUNTY

There is no data for this campus.

#### Texas Education Agency 2021-22 Student Information (TAPR) PYBURN EL (101910109) - GALENA PARK ISD - HARRIS COUNTY

		Mem	bership		Enrollment			
	Car	Campus			Campus			
Student Information	Count	Percent	District	State	Count	Percent	District	State
Total Students								

#### Texas Education Agency 2021-22 Student Information (TAPR) PYBURN EL (101910109) - GALENA PARK ISD - HARRIS COUNTY

		Mem	bership			Enro	llment	
	Car	mpus			Car	mpus		
Student Information	Count	Percent	District	State	Count	Percent	District	State
Students w/ Disciplinary Placements (2020-21)	1	0.2%	0.3%	0.6%				
Students, w/ Dyslexia	1	0.2%	2.5%	5.0%	1	0.2%	2.5%	5.0%
Foster Care	0	0.0%	0.1%	0.3%	0	0.0%	0.1%	0.3%
Homeless	4	0.8%	0.9%	1.1%	4	0.8%	0.9%	1.1%
Immigrant	16	3.3%	2.6%	2.0%	16	3.3%	2.6%	2.0%
Migrant	0	0.0%	0.2%	0.3%	0	0.0%	0.2%	0.3%
Title I	479	100.0%	100.0%	64.3%	479	100.0%	100.0%	64.3%
Military Connected	0	0.0%	0.4%	3.3%	0	0.0%	0.4%	3.3%
At-Risk	421	87.9%	74.2%	53.5%	421	87.9%	74.1%	53.5%
Students by Instructional Program:								
Bilingual/ESL Education	264	55.1%	39.0%	21.9%	264	55.1%	39.0%	21.8%
Gifted and Talented Education	29	6.1%	6.7%	8.0%	29	6.1%	6.7%	8.0%
Special Education	64	13.4%	11.1%	11.6%	64	13.4%	11.2%	11.7%
Students with Disabilities by Type of Primary Disability	y:							
Total Students with Disabilities	64							
By Type of Primary Disability Students with Intellectual Disabilities	30	46.9%	50.4%	43.0%				
Students with Physical Disabilities	9	14.1%	14.7%	20.8%				
Students with Autism	9	14.1%	13.7%	14.7%				
Students with Behavioral Disabilities	16	25.0%	19.3%	20.0%				

#### Texas Education Agency 2021-22 Student Information (TAPR) PYBURN EL (101910109) - GALENA PARK ISD - HARRIS COUNTY

	Non-Special Education Rates			Special Education Rates		
Student Information	Campus	District	State	Campus	District	State
Retention Rates by Grade:						
Kindergarten	4.5%	5.1%	1.9%	0.0%	3.8%	5.2%
Grade 1	4.6%	8.9%	2.9%	0.0%	9.9%	4.2%
Grade 2	2.9%	4.9%	1.7%	0.0%	5.1%	2.2%
Grade 3	7.3%	3.2%	1.0%	0.0%	0.0%	1.0%
Grade 4	0.0%	1.8%	0.7%	0.0%	1.5%	0.7%
Grade 5	3.8%	1.0%	0.5%	0.0%	0.5%	0.7%
Grade 6	-	0.1%	0.6%	-	0.0%	0.6%
Grade 7	-	0.2%	0.7%	-	0.0%	0.7%
Grade 8	-	0.3%	0.6%	-	1.1%	0.8%
Grade 9	-	0.7%	10.5%	-	1.0%	14.1%

Class Size Averages by Grade and Subject (Derived from teacher responsibility records):

Class Size Information	Campus	District	State
Elementary:			
Kindergarten	19.0	21.7	18.7
Grade 1	19.2	18.0	18.7
Grade 2	14.3	16.9	18.6
Grade 3	18.5	17.6	18.7
Grade 4	15.5	17.8	18.8
Grade 5	16.5	17.5	20.2
Grade 6	-	18.9	19.2
Secondary:			
English/Language Arts	-	16.1	16.3
Foreign Languages	-	22.6	18.4
Mathematics	-	17.4	17.5
Science	-	19.3	18.5
Social Studies	-	19.8	19.1

#### Texas Education Agency 2021-22 Staff Information (TAPR) PYBURN EL (101910109) - GALENA PARK ISD - HARRIS COUNTY

	0			
	Campus			
Staff Information	Count/Average	Percent	District	State
Total Staff	52.5	100.0%	100.0%	100.0%
Professional Staff:	46.6	88.8%	60.5%	64.1%
Teachers	35.6	67.8%	43.4%	49.3%
Professional Support	9.0	17.2%	12.6%	10.7%
Campus Administration (School Leadership)	2.0	3.8%	2.8%	2.9%
Educational Aides:	5.9	11.2%	7.9%	11.1%
Librarians and Counselors (Headcount):				
Full-time Librarians	1.0	n/a	19.0	4,194.0
Part-time Librarians	0.0	n/a	2.0	607.0
Full-time Counselors	1.0	n/a	49.0	

### Texas Education Agency 2021-22 Staff Information (TAPR) PYBURN EL (101910109) - GALENA PARK ISD - HARRIS COUNTY