
2022-23 Texas Academic Performance Report (TAPR)

District Name: GALENA PARK ISD


Campus Name: GALENA PARK H S

Campus Number: 101910002



Texas Education Agency 2022-23 STAAR Performance (TAPR) GALENA PARK H S (101910002) - GALENA PARK ISD - HARRIS COUNTY

		•		(, , , , , , , , , , , , , , , , , , , ,	_, _,	ALLINA I AI									
Scho Yer	hool ear State I	District C	Campus	African American	Hispanic	White	American Indian	Asian	Pacific Islander	Two or More Races	Special Ed (Current)	Special Ed (Former)	Continuously Enrolled	Non- Continu- ously Enrolled	Econ Disadv	EB EL (Current &

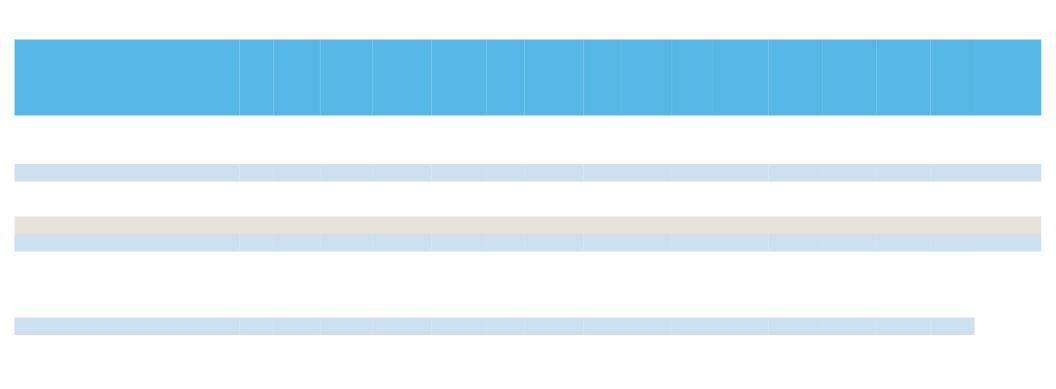


Texas Education Agency 2022-23 Progress (TAPR) GALENA PARK H S (101910002) - GALENA PARK ISD - HARRIS COUNTY

Schoo Year	l State	District	Campus	African American						

Texas Education Agency 2022-23 STAAR Participation (TAPR) GALENA PARK H S (101910002) - GALENA PARK ISD - HARRIS COUNTY


		3 (101910002) - G	,,,,,,,,,,,,,,,,,,,,,,,,,,,,,,,,,,,,,,,			
State District	African Campus America	n Hispanic White				



Texas Education Agency 2022-23 Attendance, Graduation, and Dropout Rates (TAPR) GALENA PARK H S (101910002) - GALENA PARK ISD - HARRIS COUNTY

Texas Education Agency 2022-23 Attendance, Graduation, and Dropout Rates (TAPR) GALENA PARK H S (101910002) - GALENA PARK ISD - HARRIS COUNTY

	State	District	Campus	African American	Hispanic	White	American Indian	Asian	Pacific Islander		Special Ed	Econ Disadv	EB/EL
Graduates, TxCHSE, and Continuers	93.7%	95.2%	94.4%	84.6%	94.7%	93.8%	*	-	-	*	84.4%	94.0%	89.8%
Class of 2020													
Graduated	92.2%	93.5%	94.5%	100.0%	94 7%	84.6%	_	-	-	-	80.6%	94.9%	83.8%
Received TxCHSE	0.5%	0.1%	0.0				-	-	-	-	0.0%	0.0%	0.0%
Continued HS	1.1%	0.2%	0.4		0.		-	-	-	-	0.0%	0.3%	0.0%
Dropped Out	6.2%	6.2%	5.0		4.9%		-	-	-	-	19.4%	4.8%	16.2%
Graduates and TxCHCE	02.70/	02.494	04.5	M	94.7%	84	-	-	-	-	80.6%	94.9%	83.8%
Graduates, TxCH: and Continuers			.(70	95.1%	84	-	-	-	-	80.6%	95.2%	83.8%
6-Year Extended	dinal	Rate)										
Class of 2020													
Graduated	92.79												



93.8% 100.0% Graduated 95.0%

Texas Education Agency 2022-23 College, Career, and Military Readiness (CCMR) (TAPR) GALENA PARK H S (101910002) - GALENA PARK ISD - HARRIS COUNTY

Academic Year	State	District	Campus	African American	Hispanic	White	American Indian			


Texas Education Agency 2022-23 College, Career, and Military Readiness (CCMR) (TAPR) GALENA PARK H S (101910002) - GALENA PARK ISD - HARRIS COUNTY

Academic Year	State	District	Campus	African American	Hispanic	White	American Indian	Asian	Pacific Islander	Two or More Races	Special Ed	Econ Disadv	EB/EL
2020-21	18.4%	23.8%	31.0%	38.5%	31.0%	26.7%	*	-	-	*	14.6%	32.0%	22.4%
Graduates	with Leve	el I or Lev	el II Certi	ficate (Anr	nual Gradu	uates)							
2021-22	0.7%	3.7%	2.9%	6.3%	2.9%	0.0%	*	-	-	*	2.5%	2.7%	1.1%
2020-21	0.7%	3.5%	1.3%	0.0%	1.4%	0.0%	*	-	-	*	0.0%	1.0%	0.0%
Graduate v	with Comp	oleted IEF	and Wo	rkforce Re	adiness (A	Annual Gr	aduates)						
2021-22	2.5%	3.8%	2.9%	12.5%	2.7%	0.0%	*	-	-	*	32.5%	3.5%	6.7%
2020-21	2.4%	2.6%	2.1%	0.0%	2.1%	6.7%	*	-	-	*	24.4%	2.2%	5.3%
Graduates	Under ar	n Advance	d Diplom	a Plan and	d Identified	as a Cu	rrent Spec	al Educa	tion Stude	ent (Annu	al Gradua	ites)	
2021-22	5.0%	7.0%	7.7%	18.8%	7.1%	8.3%	*	-	-	*	85.0%	8.4%	12.2%
2020-21	4.4%	6.6%	5.1%	15.4%	4.8%	6.7%	*	-	-	*	58.5%	4.8%	10.5%

Texas Education Agency 2022-23 CCMR-Related Indicators (TAPR) GALENA PARK H S (101910002) - GALENA PARK ISD - HARRIS COUNTY

	Academic Year		District	Campus	African American	Hispanic		American Indian	Asian	Pacific Islander			Econ Disadv	EB/EL
TSIA Results (Graduates >= Criterio	on) (Annua	l Gradu	uates)											
Reading	2021-22	22.8%	27.4%	34.0%	12.5%	34.6%	41.7%	*	-	-	*	0.0%	31.2%	3.3%
	2020-21	25.9%	30.6%	28.1%	30.8%	28.3%	26.7%	*	-	-	*	0.0%	27.0%	3.9%
Mathematics	2021-22	18.7%	20.6%	19.0%	12.5%	19.3%	25.0%	*	-	-	*	0.0%	17.6%	4.4%
	2020-21	19.4%	21.4%	18.2%	15.4%	18.2%	26.7%	*	-	-	*	0.0%	17.3%	2.6%
Both€Subjects	2021-22	12.6%	15.0%	15.4%	6.3%	15.6%	25.0%	*	-	-	*	0.0%	13.8%	0.0%
	2020-21	14.4%	15.4%	12.6%	7.7%	12.6%	20.0%	*	-	-	*	0.0%		

Texas Education Agency 2022-23 CCMR-Related Indicators (TAPR)



Texas Education Agency 2022-23 Other Postsecondary Indicators (TAPR) GALENA PARK H S (101910002) - GALENA PARK ISD - HARRIS COUNTY

		Academic Year		District	Campus	African American	Hispanic	White	American Indian	Asian	Pacific Islander	Two or More Races	Special Ed	Econ Disadv	EB/EL
		Course€C	ompletic	on (Grad	les 9-12)										
A		າ21-22	44.2%	54.6%	55.9%	53.2%	56.3%	46.8%	80.0%	*	-	*	26.9%	54.8%	40.9%
		21	42.5%	50.3%	49.9%	41.0%	50.5%	41.8%	42.9%	*	-	20.0%	19.3%	48.3%	30.9%
Engli			14.6%	22.8%	18.5%	13.6%	18.8%	15.6%	*	*	-	*	6.7%	17.4%	13.0%
				21 4%	16.0%	10.0%	16.3%	17.0%	14.3%	*	-	0.0%	1.5%	15.0%	10.7%
Math					15 4%	10.2%	15.7%	11.5%	40.0%	*	-	*	6.8%	14.2%	11.6%
						8.5%	11.0%	13.7%	0.0%	*	-	20.0%	2.7%	10.2%	4.9%
							25.6%	13.2%	*	*	-	*	12.8%	24.4%	14.1%
		2020-2						26.4%	50.0%	1 k	-	20.0%	13.4%	25.0%	11.6%
	udies	2021-22	22.												

Texas Education Agency 2022-23 Student Information (TAPR) GALENA PARK H S (101910002) - GALENA PARK ISD - HARRIS COUNTY

M	Membership			Enro	llment	
Campus	Campus		Campus			
on Count Percent		State	Count	Percent		
	Campus	Campus	Campus	Campus Ca	Campus Campus	Campus Campus

Texas Education Agency 2022-23 Student Information (TAPR) GALENA PARK H S (101910002) - GALENA PARK ISD - HARRIS COUNTY

Mem	bership	Enrollment		
Campus		Campus		

Texas Education Agency 2022-23 Student Information (TAPR) GALENA PARK H S (101910002) - GALENA PARK ISD - HARRIS COUNTY

		n-Specia tion Rate		Special Education Rates			
Student Information	Campus	District	State	Campus	District	State	
Retention Rates by Grade:							
Kindergarten	-	2.8%	1.5%	-	6.0%	4.5%	
Grade 1	-	7.3%	2.5%	-	10.5%	3.6%	
Grade 2	-	5.6%	1.6%	-	6.8%	2.0%	
Grade 3	-	2.7%	0.8%	-	2.5%	0.9%	
Grade 4	-	1.6%	0.5%	-	1.4%	0.5%	
Grade 5	-	0.5%	0.3%	-	0.0%	0.4%	
Grade 6	-	0.2%	0.3%	-	1.1%	0.4%	
Grade 7	-	0.4%	0.4%	-	0.5%	0.5%	
Grade 8	-	0.4%	0.4%	-	0.0%	0.5%	
Grade 9	0.5%	0.7%	8.7%	2.0%	1.2%	12.6%	

Class Size Averages by Grade and Subject (Derived from teacher responsibility records):

Class Size Information	Campus	District	State
Elementary:			
Kindergarten	-	21.4	18.7
Grade 1	-	19.3	19.1
Grade 2	-	17.6	19.1
Grade 3	-	18.2	19.3
Grade 4	-	18.0	19.4
Grade 5	-	17.3	20.8
Grade 6	-	21.3	19.2
Secondary:			
English/Language Arts	16.5	15.5	16.2
Foreign Languages	22.7	21.6	18.8
Mathematics	17.0	17.1	17.5
Science	21.6	19.0	18.5
Social Studies	18.4	19.3	18.9

Texas Education Agency 2022-23 Staff Information (TAPR) GALENA PARK H S (101910002) - GALENA PARK ISD - HARRIS COUNTY

	Campus			
Staff Information	Count/Average	Percent	District	State
Total Staff	154.1	100.0%	100.0%	100.0%
Professional Staff:	142.4	92.4%	60.0%	64.1%
Teachers				

Texas Education Agency 2022-23 Staff Information (TAPR) GALENA PARK H S (101910002) - GALENA PARK ISD - HARRIS COUNTY

	Campus			
Staff Information	Count/Average	Percent	District	State
Number of Students per Teacher	16.0	n/a	15.0	14.8

Staff Information	Campus	District	State
Experience of Campus Leadership:			
Average Years Experience of Principals	5.0	8.6	6.1
Average Years Experience of Principals with District	5.0	7.8	5.3
Average Years Experience of Assistant Principals	5.3	6.9	5.2
Average Years Experience of Assistant Principals with District	5.3	5.8	4.4
Average Years Experience of Teachers:	11.3	10.3	11.0
Average Years Experience of Teachers with District:	7.7	7.9	6.9
Average Teacher Salary by Years of Experience (regular de	uties only):		
Beginning Teachers	\$54,694	\$53,746	\$53,300
1-5 Years Experience	\$63,996	\$63,204	\$56,516
6-10 Years Experience	\$65,906	\$65,100	\$59,732
11-20 Years Experience	\$69,898	\$68,016	\$63,389
21-30 Years Experience	\$75,818	\$72,193	\$67,876
Over 30 Years Experience	\$78,543	\$76,125	\$72,560
Average Actual Salaries (regular duties only):			
Teachers	\$67,014	\$65,136	\$60,717
Professional Support	\$77,523	\$76,015	\$72,022
Campus Administration (School Leadership)	\$97,473	\$97,321	\$85,167
Instructional Staff Percent:	n/a	59.4%	65.1%
Contracted Instructional Staff (not incl. above):	0.0	0.0	2,105.4

	Cam	pus		
Program Information	Count	Percent	District	State
Teachers by Program (population	on serve	d):		
Bilingual/ESL Education	1.0	0.8%	18.2%	5.9%
Career and Technical Education	24.5	20.5%	8.2%	5.4%
Compensatory Education	0.0	0.0%	0.4%	3.2%
Gifted and Talented Education	0.0	0.0%	1.3%	1.7%
Regular Education	71.4	59.9%	61.6%	70.6%
Special Education	7.0	5.9%	8.6%	9.7%
Other	15.4	12.9%	1.7%	3.5%

Texas Education Agency 2022-23 Staff Information (TAPR) GALENA PARK H S (101910002) - GALENA PARK ISD - HARRIS COUNTY

- Indicates there is no data for the item.
- * Indicates results are masked due to small numbers.
- ** When only one student disability or assessment group is masked, then the second smallest student disability or assessment group is masked regardless of size.

 n/a Indicates data reporting is not applicable for this group.
- ? Indicates that the data for this item were statistically improbable or were reported outside a reasonable range.